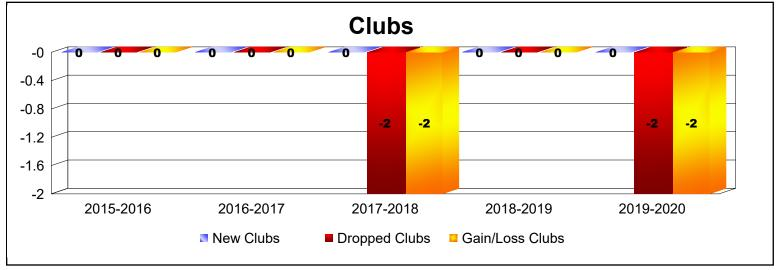
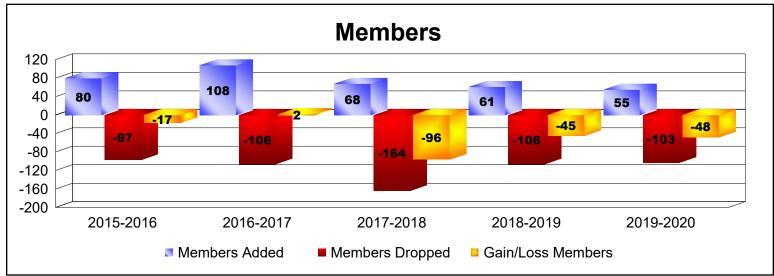
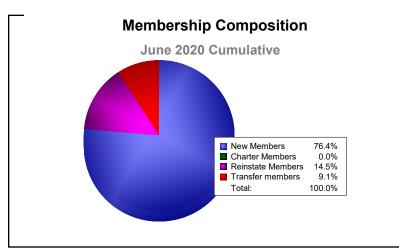
District 1 H

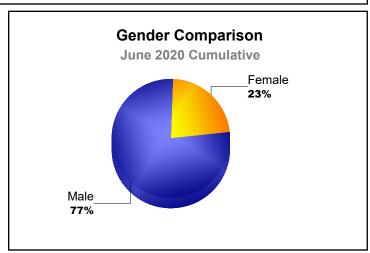
As of June 2020 Cumulative

Year	New Clubs	Dropped Clubs	Gain/ Loss Clubs	New Members	Charter Members	Reinstate Members	Transfer Members	Total Member Added	Total Members Dropped	Gain/ Loss Members
2015-2016	0	0	0	73	0	7	0	80	-97	-17
2016-2017	0	0	0	101	0	2	5	108	-106	2
2017-2018	0	-2	-2	52	1	12	3	68	-164	-96
2018-2019	0	0	0	49	0	9	3	61	-106	-45
2019-2020	0	-2	-2	42	0	8	5	55	-103	-48
Average	0	-1	-1	63	0	8	3	74	-115	-41









MBR0065 Page 1 of 1 7/7/2020 3:39:11AM